

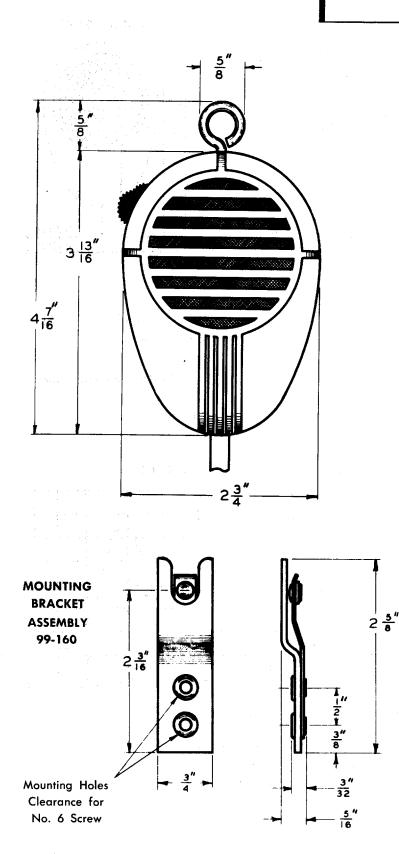
225 WEST HURON STREET • CHICAGO • U • S • A TELEPHONE DELAWARE 8383 • CABLE: SHUREMICRO

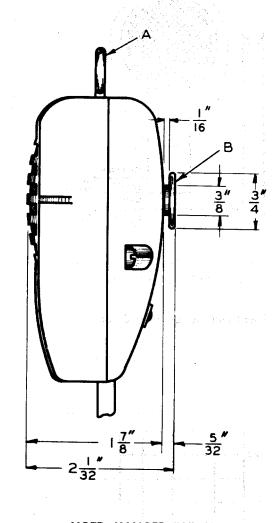
SPECIFICATION SHEET

NO: 102

DATE: October 1941

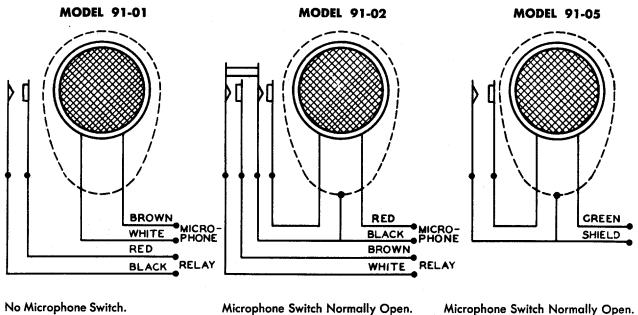
SUBJECT: Models 91-01, 91-02 and 91-05 Military-type Carbon Microphones





NOTE: HANGER "A" AND MOUNTING STUD "B" OPTIONAL.

FOR MOUNTING BRACKET SPECIFY ASSEMBLY 99-160.



STANDARD SWITCH and CABLE ASSEMBLIES

No Microphone Switch. Relay Switch Normally Open.

Four Conductor Unshielded Cable.

Relay Switch Normally Open.

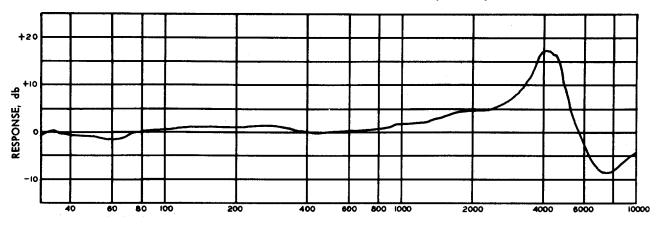
Microphone Switch Normally Open. No Relay Switch.

Single Conductor Shielded Cable.

Other Switch and Cable Combinations Available on Special Order

Four Conductor Unshielded Cable.

TYPICAL FREQUENCY RESPONSE MODELS 91-01, 91-02, 91-05



FREQUENCY - CYCLES PER SECOND

O db=43 db Below One Volt Per Dyne Per Square Centimeter Recommended Operating Voltage -- 2 to 3 Volts Recommended Operating Current -- 10 to 15 Milliamperes Microphone Resistance -- 200 Ohms