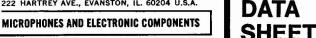


222 HARTREY AVE., EVANSTON, IL. 60204 U.S.A.

TWX: 910-231-0048



MODELS 533SA AND 533SB SPHER-O-DYNE®

OMNIDIRECTIONAL DYNAMIC MICROPHONES

TELEX: 72-4381



GENERAL

The Model 533 Series Microphones are dynamic omnidirectional microphones with a spherical front. The units provide wide range reproduction of music and voice, making them ideal for general purpose use in public-address, theater-stage sound systems, and tape recording applications. Rock and other groups will find these microphones particularly desirable. They are also recommended for interview type use where "hand-ability" of the microphone is important.

Microphone Features:

- Uniform frequency response from 40 to 11,000 Hz
- Built-in wind, breath, and pop filter
- Small size and light weight
- A built-in On-Off switch
- Versatility for use on a floor or desk stand indoors or outdoors
- Dependability under all operating conditions

The Model 533 Microphones are supplied with an adjustable swivel adapter which permits the microphone to be tilted through 90° from vertical to horizontal. This swivel also allows for "quick-disengage" for use as a hand microphone.

Model 533SA is high impedance for connection to high-impedance microphone inputs.

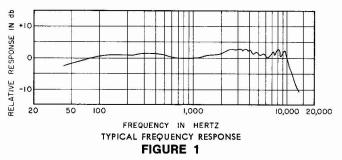
Model 533SB is low impedance for connection to microphone inputs rated at 19 to 300 ohms. The lowimpedance microphone is recommended where long cable lengths are required or under conditions of severe hum disturbance. The permissible cable length is practically unlimited, since neither response nor level is appreciably affected. Shure Model A95 Series Line Matching Transformers are available for use in those cases where a low-impedance microphone line is desirable but the associated amplifier has a highimpedance input. These transformers provide a proper impedance match between a 19 to 300 ohm microphone line and a high-impedance input and are available with various input and output connectors.

SPECIFICATIONS

Туре Dynamic

Frequency Response

40 to 11,000 Hz (See Figure 1)



Polar Pattern

Omnidirectional

Impedance

533SA-Microphone impedance is "High" for connection to high-impedance microphone inputs. 533SB-Microphone rating impedance is 150 ohms

(200 ohms actual) for connection to microphone inputs rated at 19 to 300 ohms.

Output Level (at 1,000 Hz)

<u>533SA</u>	<u>533SB</u>
Open Circuit Voltage*55 dB	—77 dB
(1.77 mV)	(.141 mV)
Power Level**	—56 dB

*0 dB = 1 volt per microbar

**0 dB = 1 milliwatt per 10 microbars

Switch

Built-in On-Off switch with lockplate. To lock switch in On position, remove screw on lockplate and turn lockplate 180°. Reassemble and tighten screw.

Cartridge Shock Mount

Internal rubber vibration-isolator

Cable

533SA-4.6m (15 ft) one-conductor shielded, detachable, with Amphenol MC1F type connector on microphone end

533SB--4.6m (15 ft) two-conductor shielded, detachable, with Amphenol MC2M type connector on microphone end

Swivel Adapter

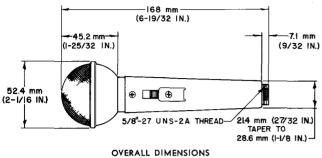
Positive action, adjustable through 90° from vertical to horizontal, permits easy removal for handheld use. suitable for mounting on stand with 5/8"-27 thread

Case

Satin-chrome plated die casting with stainless steel arille

Dimensions

See Figure 2





Net Weight (less cable)

312 grams (11 oz)

Packaged Weight

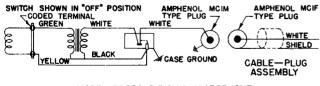
768 grams (1 lb 11 oz)

PHASING

To test two microphones and/or their cables for proper phasing, connect them to an amplifier and talk or sing into them while holding them three or four inches apart. The sound from the speakers should be the same when talking into either microphone or directly between them if they are in phase with each other. If the sound drops drastically, or if a dead spot is found when talking between the two microphones, they are out of phase. All cables and microphones should be tested in this manner to insure that they are in phase with each other.

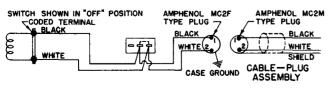
To change the phase of a low-impedance microphone cable, either use a Shure A15PR Phase Reverser or interchange the BLACK and WHITE cable leads at the equipment end of the cable. To change the phase of a microphone, the microphone cartridge leads must be interchanged (see Figure 3). This should be performed by your dealer, the Shure Factory Service Department, or other qualified service personnel.

POSITIVE PRESSURE PRODUCES POSITIVE VOLTAGE ON WHITE CONDUCTOR



MODEL 533SA DYNAMIC MICROPHONE

POSITIVE PRESSURE PRODUCES POSITIVE VOLTAGE ON WHITE CONDUCTOR



MODEL 533SB DYNAMIC MICROPHONE

INTERNAL CONNECTIONS **FIGURE 3**

ARCHITECTS' SPECIFICATIONS

The microphone shall be the Shure Model 533SA, 533SB, or equivalent. The microphone shall be a moving coil (dynamic) type with a frequency response of 40 to 11,000 Hz. The unit shall have an omnidirectional polar characteristic.

Model 533SA shall be high impedance for connection to high-impedance microphone inputs.

Model 533SB shall be low impedance with a rated impedance of 150 ohms for connection to microphone inputs rated at 19 to 300 ohms.

The microphone output shall be:

533SA	В
(0 dB = 1 volt per microbar)	
533SB	В
(0 dB = 1 milliwatt per 10 microbars)	

The microphone shall be provided with a swivel adapter, adjustable through 90° from vertical to horizontal, and suitable for mounting on a stand having a 5%"-27 thread. The microphone shall be equipped with a built-in On-Off switch.

Model 533SA shall be provided with a detachable 4.6m (15 ft) one-conductor shielded cable with an Amphenol MC1F type connector on the microphone end.

Model 533SB shall be provided with a detachable 4.6m (15 ft) two-conductor shielded cable with an Amphenol MC2M type connector on the microphone end.

The overall dimensions of the microphone shall be 168 mm (6-19/32 in.) in length and 52.4 mm (2-1/16 in.) in diameter.

FURNISHED ACCESSORY

Swivel AdapterA25B

OPTIONAL ACCESSORIES

Line Matching Transformer	A95 Series
Windscreen	
Desk StandS33B, S	S37A, S38B, S39A or S40A
Dual Mount	A26M
Quick Disconnect Adapter .	

REPLACEMENT PARTS

	<u>533SA</u>	533SB
Cartridge	R33	R33
Cable	C58	C57
Screen and Grille Assembly	RS33	RS33
On-Off Switch	RK48S	RK48S
Cable Connector	RK114P	RK115P
Plug Element		RK52P

GUARANTEE

This Shure product is guaranteed in normal use to be free from electrical and mechanical defects for a period of one year from date of purchase. Please retain proof of purchase date. This guarantee includes all parts and labor. This guarantee is in lieu of any and all other guarantees or warranties, express or implied, and there shall be no recovery for any consequential or incidental damages.

SHIPPING INSTRUCTIONS

Carefully repack the unit and return it prepaid to: Shure Brothers Incorporated Attention: Service Department 1501 West Shure Drive Arlington Heights, Illinois 60004

If outside the United States, return the unit to your dealer or Authorized Shure Service Center for repair. The unit will be returned to you prepaid.