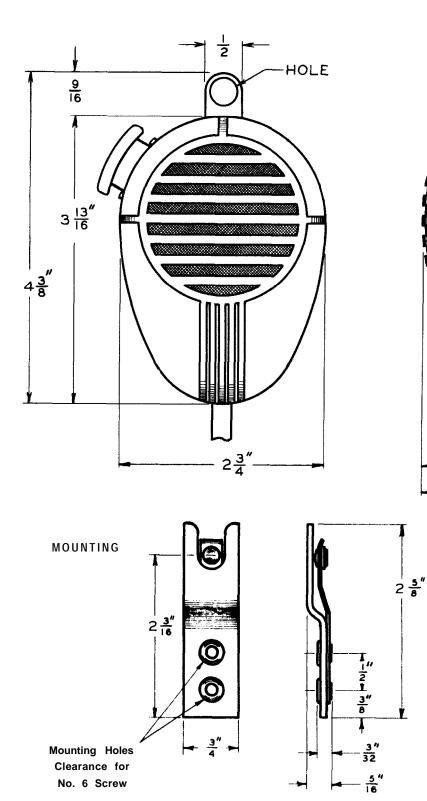
## **(**)

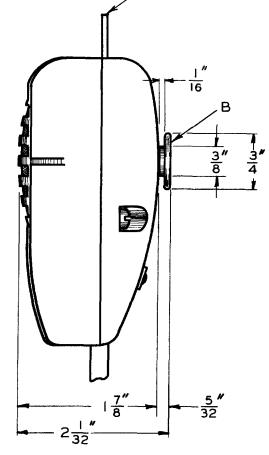
## SHURE BROTHERS

Designers and Manufacturers of Microphones and Acoustic Devices 225 WEST HURON STREET · CHICAGO 10. ILLINOIS · PHONE DELAWARE 4550 · CABLE: SHUREMICRO

## SPECIFICATION SHEET

NO: 106	Issue No. 2
DATE:	June 1945
SUBJECT:	"100" Series
	Military-type Carbon Microphones Models 101B, 102B, 105B

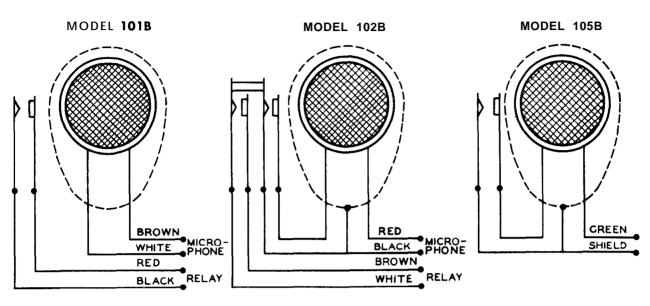




## NOTE:

HANGER "A" & MOUNTING STUD "B" OPTIONAL.

FOR MOUNTING BRACKET SPECIFY ASSEMBLY 94-107.



STANDARD SWITCH and CABLE ASSEMBLIES

No Microphone Switch. Relay Switch Normally Open.

Four Conductor Unshielded Cable.

Four Conductor Unshielded Cable.

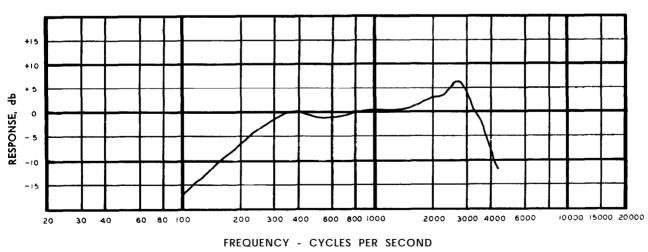
Microphone Switch Normally Open.

Relay Switch Normally Open.

Microphone Switch Normally Open. No Relay Switch.

Single Conductor Shielded Cable.

Other Switch and Cable Combinations Available on Special Order



TYPICAL FREQUENCY RESPONSE MODELS 101B, 102B, 105B

0 db = 40 db Below One Volt Per Dyne Per Square Centimeter Recommended Operating Current - up to 60 Milliampere, Microphone Resistance - 30 to 50 Ohms